How to Use the US LCI Database



Gregory A. Norris

Sylvatica / Harvard School of Public Health

Wayne Trusty

Athena Institute

Jamie Meil

Athena Institute



Project Origins

- North Americans are trying to take a life cycle perspective:
 - Product design / labeling by manufacturer
 - "Green" building design and rating
 - Policy (e.g., Integrated Solid Waste Management)
 - Purchasing (Labels, Env. Preferable Purchasing)
- Major active sectors include
 - Electronics, Automotive, Building/Construction
- → Tools in North America support life cycle design / selection of materials
 - NIST BEES
 - Athena



Project Objective

Transparent, Peer-reviewed, publicly-available LCI Data publicly-available LCI Data Relevant to North America



Project Phases

- I Initiation
 - Develop research protocol / Establish research parameters
 - Prepare Phase II work program.
- II Inventory
 - Collect, analyze and review data
- III Ongoing
 - Disseminate data, maintain/expand database



Project Status

- Phase I completed 2002
- Phase II Database development underway
- Project home: NREL
- Project management: Athena Institute
- Website / data host development: NREL
- Peer review management: NREL
- Consulting support to Athena: FAL, Sylvatica
- Data development
 - Breadth of funders, consultants, data topics



Project Funding

- Phase I
 - US Department of Energy
 - US General Services Administration
 - US Naval Facilities Engineering Command
- Phase II
 - US Department of Energy
 - US General Services Administration
 - US Naval Facilities Engineering Command
 - US Environmental Protection Agency
 - Vehicle Recycling Partnership (US Car Project)
 - US Forest Service



Key Database Criteria

- Consistent protocol meeting ISO guidelines and standards
 - transparent
 - representative
 - peer reviewed
- Uniform treatment of all materials
- Regional data development as necessary to reflect variations within and across sectors
- Fully accessible in format(s) to maximize use



Unit Process Emphasis

- ISO Definition of "Unit Process"
 - The level at which data are gathered
- US LCI Database Unit Processes:
 - Representative unit process → weighted mean of data for sample of processes
- Transparency
 - Together with public availability
 - "World" provides secondary, ongoing peer review
- Modularity within database
- Modularity at point of use



Data in Development

- Fuels (including combustion)
- Electricity
- Transport
- Bio-materials
- Wood products
- Plastics
- Aluminum casting
- Steel



Additional near-term data candidates

- Cement
- Brick
- Minerals extraction
- Non-ferrous metals
- Electronics
- Solid waste management processes



Accessing the Database

- http://www.nrel.gov/lci/
- Etc.



Data/documentation format

- Maximize use:
 - Automated import into major LCA software
- Simple as possible for data providers
- Interconnectivity with other LCI databases would be a plus



Data documentation: ISO Technical Specification 14048

- Comprehensive taxonomy of documentation elements
- Exhaustive and theoretical
- Left aspects flexible, so that "ISO 14048-compliant" does not ensure effective exchange among users

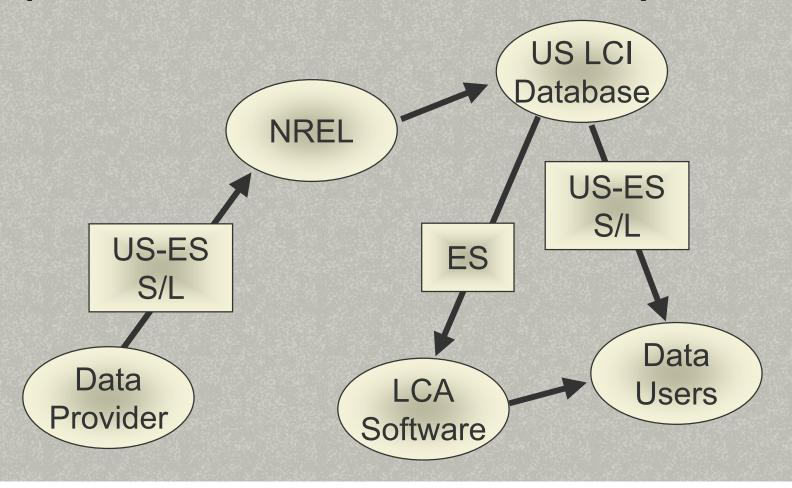


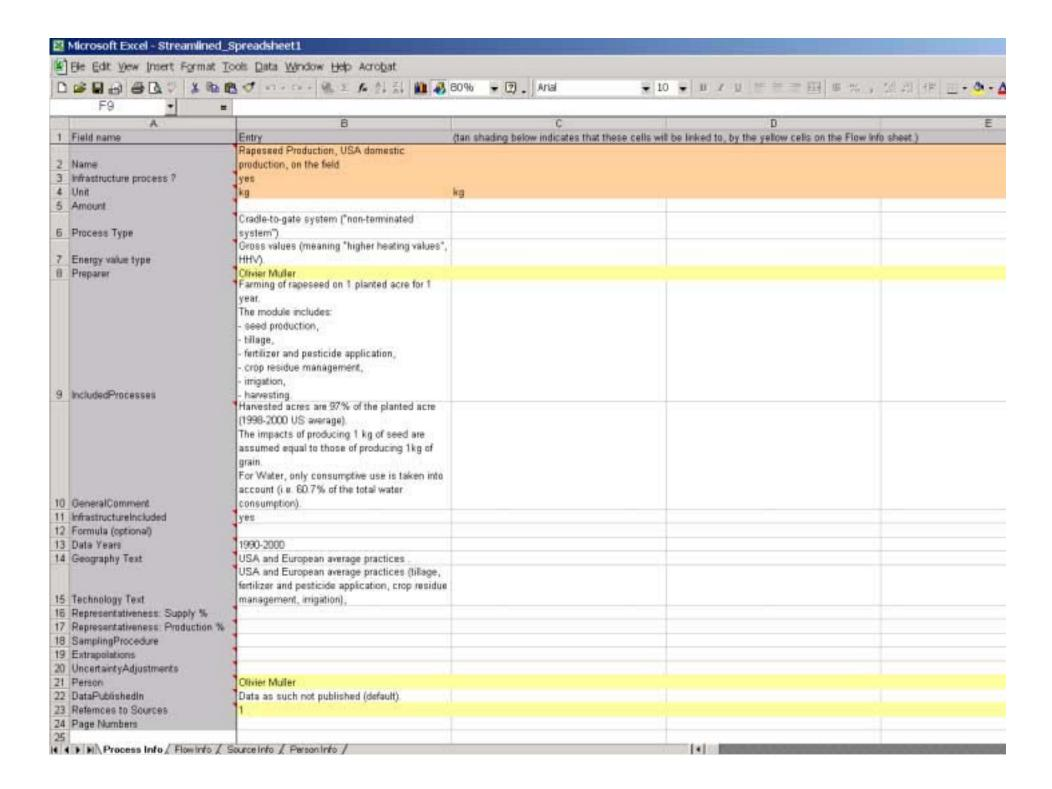
EcoSpold Format

- Data and documentation format developed for major Swiss project to update, harmonize, inter-link LCI databases across institutes
- Built on ISO 14048, SPOLD, SPINE
- Operational
- EcoSpold import being implemented by all major LCA tool developers
 - SimaPro, GaBi, TEAM, Umberto
- XML
- Spreadsheet format version (Excel)



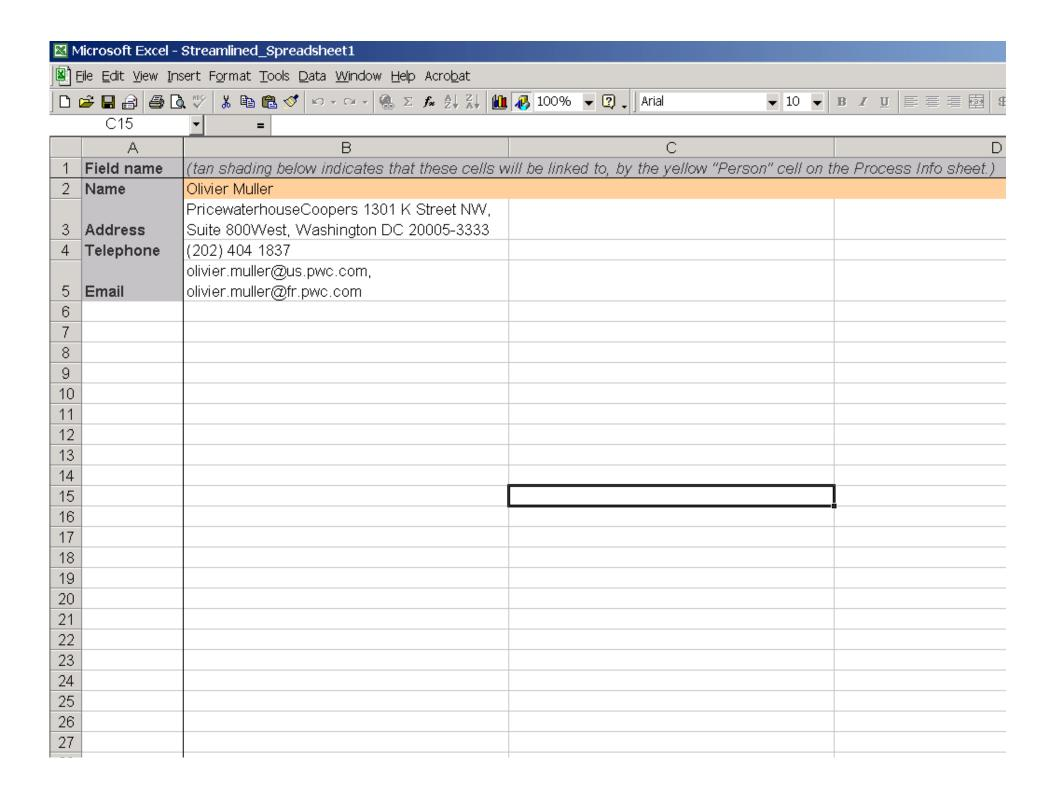
US LCI Project Approach: Streamlined US-ES Spreadsheet workbook template





A	C	D	E	F	G	Н
Explanations	Calegory (blue shading indicates no input required)	SubCategory	InfrastructureProcess	Units	Rapeseed Production, USA domestic production, on the field yes kg	Flow Comments (optional for each process
Inputs from Technosphere	resource	biotic		kg	2.55E-01	
				liter	3.08E+01	
			. 14	MJ elec	0.00€+00	
			194	liter	0.00E+00	
				kg	0.000 + 00	
			-	MJ	0.00E+00	
				MJ	0.00€+00	
			12	kg	7.28E+01 3.24E+01	
			1	kg kg	2.02E+01	
				kg.km	123E+05	
	resource	in air		liter	2.97E+00	
Inputs from Nature	resource	in air	100	m2.yr	7.01E+02	
December 1 and Company	1000000			m2.yr	2.59E+03	
					7.54E+02	
	-			m2.yr	The state of the s	
				liter	0.00E+00	
				liter	0.00€+00	
				liter	0.00€+00	
Outputs to Nature	air				4.38E+03	
	air			9	5.40E-01	
	air			g	1.40E+00	
	air			9	-109E+06	
	air			9	0.00E+00	
	air				4.05E+01	
			_	Ø		
	waste management			9	153E+02	
	air			9	1.27E-01	
	air			g	0.00E+00	
	air			9	6.18E-01	
	air			9	1.18E+04	
	air			g	3.54E+03	
	air			g	0.00E+00	
	air			9	4.67E+01	
	water				2.32E-02	
	The state of the s			0	6.00E-02	
	water			9	11	
	water			9	1.74E+00	
	water			9	5.43E-03	
	water			9	2.65E-02	
	water			g	8.88E+03	
	water			9	1.91E+02	
	water			g	2.81E+06	
	water			9	1.21E+00	
Product I co-product outputs	waste management			kg	5.95E+02	
2,100mmil torractionment standard	waste management			kg	2 99E+03	
				NM	£ 30E, 103	

100	-OHO MO W	U D	40 G 000 G	100 100 100 100 100 100 100 100 100 100	db 04
u	- Charles and the second secon	X 电图 ♂ n - □ - 優 Σ A 針引	₩ 40 80% ▼ (2) . Ana	▼ 10 ▼ B / U 無言意图	事 % , 浙 7 7 1 1 1
	D25 •	Speling B			
		Market Street Company and the Company of the Compan	C	D	
1	Field name	(tan shading below indicates that these cell	s will be linked to, by the yellow "Reference	to Sources" cell on the Process Info sheet.)	Y
	Number	1	11 National		
3	SourceType	Separate publication	Separate publication	Separate publication	Separate
4	FirstAuthor	USDA/National Agricultural Statistics Service	USDA/ERS	Conservation Technology Information Center, Purdue University	U.S
	AdditionalAuthors			A COLUMN TO THE	
6	Year	1998-2000	1998-2000	2002	2
	Title	Agricultural Statistics Database	Crop production practices data	Crop Residue Management	Inventory of Greenhous Sinks, 1990-2000
7		The state of the s	Color	a war derfeel uit in the entre to the entre	SHRS, 1330-2000
В	PageNumbers				
9	NameOfEditors				
	TitleOfAnthology				Haramite and amiliand
	PlaceOfPublication	www.nass.usda.gov.B1/ipedb/	http://ers.usda.gow/Data/cropproductionpractics s/ShowTables.asp	www.ctic.purdue.edu/CTIC/CRM.html	yosemite.epa.gov/oar/ t/ResourceCenterPubli
11					tmi
	Publisher				
	Journal VolumeNo				
	IssueNo				
	Copyright	no	no	no	
17	Access Restrictions	Public	Public	Public	р
18	INCOME IN THE PROPERTY OF THE PARTY OF THE P	1,000	1, 3000		1 1
19					
20					
21					
22 23					
23					
24	-				
5					
6					
27					
W.		-			
2		-			-
U.		1			
11					
22					
33					
27 28 29 30 31 32 33 34		-			1





Summary

- Transparent, peer-reviewed, publiclyavailable data relevant to North America
- Data providers submit to NREL using US workbook: streamlined EcoSpold format
- Users download in either:
 - EcoSpold format→ automated import to LCA software
 - US Streamlined EcoSpold spreadsheet
- Documentation PDFs
- User's Guide